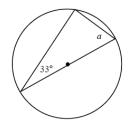
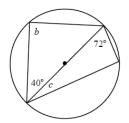
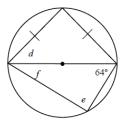
Angles in Circles National 4

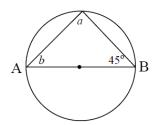
1. Calculate the size of each of the angles marked with letters in the diagrams below.

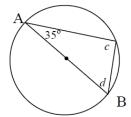


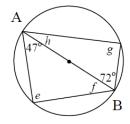


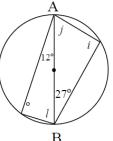


2. In each of the diagrams below AB is a diameter. Find the missing angles in each diagram.









3. Calculate the sizes of the angles marked a, b, \ldots, n , in the diagrams below.

